# Personalized Ubiquitous Learning via an Adaptive Engine

https://doi.org/10.3991/ijet.v13i12.7918

Inssaf El Guabassi<sup>(⊠)</sup> Faculty of Sciences, Tetouan, Morocco elguabassi@gmail.com

Mohammed Al Achhab National School of Applied Sciences, Tetouan, Morocco

> Ismail Jellouli, Badr Eddine EL Mohajir Faculty of Sciences, Tetouan, Morocco

Abstract—In recent years, the number of mobile terminal type has been grown dramatically, and that is why accessing the right information at any time and any place is becoming a necessity. A learning system is called ubiquitous if it is able to adapt itself to its context such as user, platform, activity, environment, device, etc. In this sense, theories and methods of adaptation keep rolling in order to make learning processes more efficient and relevant. In the present paper, we propose an approach to provide a personalized learning content in ubiquitous learning, considering individual learner learning preferences and context-awareness. The proposed approach aims to support learners by presenting course materials generated by an adaptive engine based on four modules, which are research, filtering and selection, organization and presentation.

**Keywords**—mobile learning, ubiquitous learning, context awareness, ant colony optimization, adaptive engine

# 1 Introduction

It has been shown that personalized learning content increases learner interest, comprehension and hence their learning success [17]. However, one major challenge persists, which is the creation of suitable learning material [1] [2] [12]. Furthermore the rapid progress of mobile, wireless communication and sensor technologies has potentially promoted the growth of diverse learning approaches, such as Elearning, Mlearning, Plearning, etc. Ulearning is one of the innovative approaches. According to Ogata and Yano [16] "Ubiquitous learning integrates high mobility with pervasive learning environments, where the learner is moving with a mobile device and the system dynamically supports learning by communicating with embedded computers in the environment".

This research work is an extension of our previous work [8], it is aimed at supporting learners with suitable learning resources in ubiquitous environment, by presenting them in a way that match learner's profile in order to produce the personalized output. An adaptive ubiquitous learning system is a system that adapts itself at every moment to learner context information. The physical, virtual and logical sensors allow acquiring the contextual information about the learner, whereas generating the adapted course is performed by the system itself. In particular, this work elaborates on the principles used for delivering adaptive courses based on an adaptive engine that consists of four modules: Research, Filtering and Selection, Organization, and Presentation. This adaptive state) and the learner's information (learning style, cognitive style, and cognitive state) and the learner context (luminosity, noise, connectivity, mobility).

This paper is structured as follows. Section 2 focuses on learner model using Felder-Silverman learning styles. Section 3 describes the course components by specified its different layers. Section 4 presents our adaptive engine based on four modules. Section 5 describes our system and some of its interfaces. Finally, Section 6 displays the main conclusions and future works.

# 2 Learner profile

In adaptive learning systems, the learner model is essential for generating personalized paths. The question lies in selecting the learner characteristics to which the system must adapt. These properties may be different from one learner to another, and for the same learner they may vary over time.

In learner model, it is important to distinguish an adaptable model from an adaptive model:

- 1. The model is modified only by the learner.
- 2. The model is automatically modified by the system according to the learner interaction with it.

3. learner models can be constructed in two ways:

- Stereotype approach in which we consider groups of learners with common characteristics.
- Individual approach in which each learner is described with its own characteristics.

In this section we will first introduce the Felder-Silverman learning style, used for building the learner profile. Secondly, we will describe the learner context which is considered primary information, in order to offer him an adaptive ubiquitous learning. Finally, we will propose our learner model, by specifying in details the adaptation criteria.

#### 2.1 Learning styles

Learners have different ways of learning; each learner has his own perception level, his own way of building and retaining knowledge. That's why a single style won't be

appropriate for all learners. Therefore it is necessary to grasp his learning style first, in order to correctly choose the strategies and adapt the system to it.

In our approach we chose the Felder-Silverman learning styles, because its Index of Learning Styles (ILS) offers a practical and concrete approach to determine the dominant learning styles of each learner, plus the results of ILS can be easily connected to environments.

According to Felder-Silverman learning styles model [10], learners are characterized by their preferences in four dimensions:

- Active versus reflective learners
  - Active: Prefers to try and experience new concepts.
  - *Reflective:* Likes to think about things before taking action.
- Sensing versus intuitive learners
  - Sensing: Likes to use methods established practically and carefully.
  - *Intuitive:* Tends to work quickly and be innovative and usually can manipulate abstract and mathematical concepts.
- Visual versus verbal learners
  - Visual: Better assimilation of new information through graphics, demonstrations, diagrams, graphs, etc.
  - Verbal: Better assimilation through vocalized and written words
- Sequential versus global learners
  - Sequential: Prefers to assimilate new knowledge linearly and logically.
  - Global: Prefers a systematic approach.

The Index of Learning Styles (ILS) specifies an individual's preferred dimensions of the learning style model by asking 11 questions items for each of the four dimensions. Each item has a possible A or B response that corresponds to either one of the categories related to the dimension for example the active or reflective dimension. The B responses are subtracted from the A responses to obtain a score that is an odd number between -11 to +11 [11] as showing in figure 1.




Fig. 1. Index of learning styles (ILS) report form

#### 2.2 Context learner

A learner in ubiquitous learning system (Ulearning) is different from a learner in traditional learning system (Elearning): obtaining contextual information from the learner is a primordial step to ensure a learning that is accessible from everywhere and from any device.

The context is an important element that allows the selection of pertinent objects from the environment in which the learning process occurs.

Some authors propose the following definitions for learning context: « *learning context is used to describe the current situation of a person related to a learning activity; in addition to attributes relying on the physical world model* » (Michael Derntl & Karin A. Hummel) [3]; « *information and content in use to support a specific activity (being individual or collaborative) in a particular physical environment* » (A. Kurti et al.) [15].

According to Henricksen, Indulska and Rakotonirainy [14], acquiring contextual information is achieved using physical sensors that can be integrated directly into other tools, virtual sensors for extracting contextual information from virtual spaces such as programs, systems operation, network, etc., or logical sensors that use the information of the physical and virtual sensors to deduce other information.

Acquiring contextual information is achieved through sensors, however the data captured is not always sufficient to filter the courses depending on the learner context, which is why there is an essential step : "interpretation" that must come before the context management, Figure 2 represents Life cycle of the context.

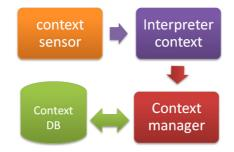


Fig. 2. Life cycle of the context

#### 2.3 Adaptation criteria

In previous work [13] we have divided the Felder & Silverman learning styles in two components:

- Learning style representing the preferred way of learning (e.g. definition, theory, question, exercise, etc.)
- Cognitive style which is the style of assimilating or solving a problem (e.g. text, video, audio, etc.)

In order to improve the learner profile we will of course add cognitive state, which represents the learner level (e.g. beginner, intermediate, or expert), and we should also take into account the context (Device, activity, and environment) of the learner to ensure an exhaustive ubiquitous learning system.

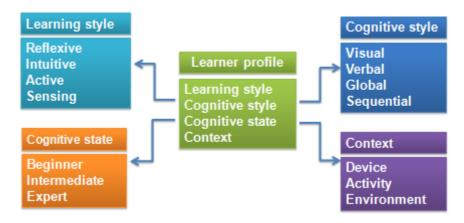


Fig. 3. The various components of the learner model

In short, for each learner we will assign a learning path according to his characteristics as shown in figure 3: learning style, cognitive style, cognitive state, and learner context.

### **3** Course material

In this section we will introduce the course components, which is an essential element in all learning systems. We create the structure of a personalized leaning content, by specifying the different layers constituting a course, then by taking in consideration the order of the elements in the courses.

In our approach we assume that each course is composed of several sections. Each section is composed of several concepts interconnected by links. Each concept has a content in several formats: text, video, audio, etc.

The structure of the course material comprises five levels: Course, Section, Concept, Content and Media (figure 4).

- Course: Describes the pedagogical resource, each resource has several sections.
- Section: Represents the parts that constitute a course, each section contains several concepts.
- **Concept**: Describes the set of concepts for a given section, these concepts are linked by relationships.
- **Content**: Describes the content of resources; it includes four types of content: Definition, Illustration, Example, and Exercise.
- Media: Represents the concept in different formats (text, video, and audio).

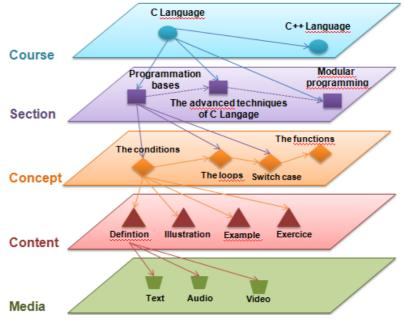


Fig. 4. Structure of the course material

In the next section we introduce the adaptation engine that links the learner's profile to the material of the course presented in the previous sections.

## 4 Adaptive Engine

At the core of the e-learning system is the adaptive engine; it integrates and uses information obtained from the learner to produce personalized learning content. Our adaptive engine is composed of four modules that are: Research, Filtering/Selection, Organization, and Presentation.

Table 1 shows the layer of the course material and also the characteristics of the learner used in each module of the adaptive engine.

	Layer of the course ma- terial used	Characteristics of the Learner used
Research	Course	Language, Platform, and keywords
Filtering and Selection	Concept	Cognitive state
Organization	Content	Learning style
Presentation	Media	Cognitive style, and context

Table 1. Adaptive Engine modules

These steps are discussed in the following four subsections.

#### 4.1 Research Module

The Research module uses the learner's basic information, it is achieved by calculating similarity value between two vectors,  $V_C = \langle C_K, C_P, C_L \rangle$  describing the course and the vector  $V_L = \langle L_K, L_P, L_L \rangle$  describing the learner, Where:

K: Represents the keywords (e.g. Java, Python, Ruby, etc.).

P: Represents the platform (e.g. Computer, mobile, tablets, etc.).

L: Represents the language (e.g. Arabic, French, English, etc.).

$$\cos(V_C, V_L) = \frac{\sum_{i=1}^{4} C_i \sum_{i=1}^{4} L_i}{\sqrt{\sum_{i=1}^{4} C_i^2} \cdot \sqrt{\sum_{i=1}^{4} L_i^2}}$$
(1)

When the resulting score is 1 the course  $C_i$  and the learner  $L_i$  are identical, and 0 if there is nothing in common between them.

#### 4.2 Filtering and Selection Module

Filtering and Selection Module is charged of extracting the shortest path P from  $C_i$  to  $C_f$  as showing in figure 5.

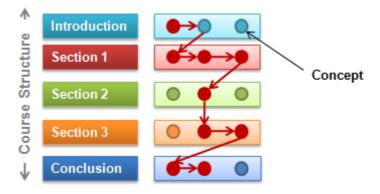


Fig. 5. Learning path

Ant Colony Optimization (ACO) algorithms [4] [5] [6], that are a method to process the optimized problem, are currently the most widely-used algorithms for structured real-life instances. To use the ACO meta-heuristic to a combinatorial optimization problem, it is convenient to represent the problem by a graph G = (C, L), where C are the components and L is the set of connections. In our case C are the concepts and L are the learning activities. Each learner who walks the graph is represented by an "ant", a micro agent, who navigates on the graph. Each ant having cognitive state CS produces a fixed amount of pheromone when it moves across a node. The main idea of ACO is that the ants will find a best path to walk by their pheromone

The proposed algorithm is as follows:

Algorithm 1			
procedure ACO ()			
initialize_ant();			
initialize_pheromone();			
for R=1 to number_of_rounds			
for N=1to number_of_ants			
while (current_point!=end_points)			
ant_following_types;			
end while			
local_updating_rule;			
record_optimal_path;			
end for			
global_updating_rule;			
end for			
end procedure			

#### 4.3 Organization Module

Each concept is represented as four phases which are: Definition, illustration, example and exercise. The order of the four phases is adapted according to learner learning style [13] is displayed in table 2.

 Table 2. Path according to the learning styles

Learning styles			Path	
Intuitive	Definition	Illustration	Example	Exercise
Sensing	Exercise	Example	Illustration	Definition
Reflexive	Example 🔶	Definition	Illustration $\rightarrow$	Exercise
Active	Illustration	Definition	Example	Exercise

#### 4.4 Presentation Module

This module is based on the results obtained in our previous works [7] [9], where we suggested a recommender system based on the learner context that are mobility, noise, luminosity, connectivity, and also learner's cognitive styles, considering those are the values that have the most influence on the learning object format (Text, audio or Video). In order to achieve that objective, we used decision trees because it can divide a population of individuals into homogeneous groups. Algorithm 2 is generated from our decision tree that is considered as a set of rules and consequently each branch represents a rule.

Algorithm 2
IF luminosity == "yes" THEN
setLearningObject ("audio")
ELSE
setLearningObject ("audio")
OR
setLearningObject ("text")
OR
setLearningObject ("video")
IF mobility == "yes" THEN
setLearningObject ("audio")
ELSE
setLearningObject ("text")
OR
setLearningObject ("video")
IF noise == "yes" THEN
setLearningObject ("text")
ELSE
setLearningObject ("text")
OR
setLearningObject ("video")
IF connectivity== "high" THEN
setLearningObject ("video")
ELSE IF connectivity== "low" THEN
setLearningObject ("text")
END IF
END IF
END IF
END IF

# 5 System description

In our system we chose a client / server architecture, because the majority of the current learning platforms are based on it. This architecture allows separation between the client workstation, the application server and the information storage. The role of the client application is to enable users (Administrator, Author, Teacher and Learner) to interact with the platform.

#### 5.1 Material architecture

The final architecture of the application is established in the end of this paper, Figure 6 describes briefly some elements of this architecture.

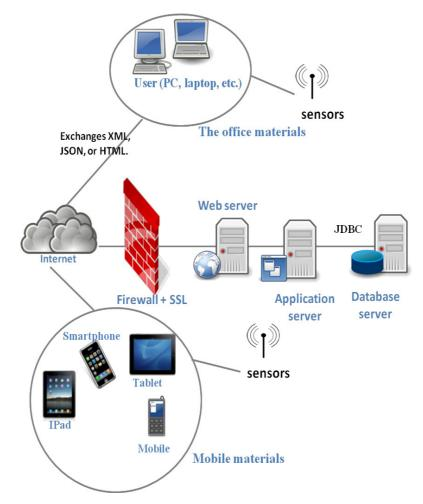


Fig. 6. The material architecture of the proposed system

The learners use mobile devices (laptops, smartphones, Ipad, Tablet, Mobile, etc.). We note that the sensors play a very important role in our system, because they will capture the contextual information needed for adaptation in ubiquitous learning. Using a web server is essential to execute the HTTP requests, the application server is also very important because it allows users to access network connected to all or part of a software application (program, GUI, data, ...) from a copy one located on a computing machine.

#### 5.2 Interfaces

In this section we will present some interfaces of our system, starting with the learner profile, which is a very important model in our ubiquitous learning system. Table 3 shows the learner's profile on which we will base our choices to offer him adaptive learning, as we have already mentioned, the learner profile consists of four essential characteristics: Learning style, Cognitive state, Cognitive style, and context. The value of each characteristic is shown in Table 3.

Name		Value	
Learning style		Intuitive	
Cognitive state		Intermediate	
Cognitive style		Verbal	
Context	Luminosity	No	
	Connectivity	Yes	
	Mobility	No	
	Noise	No	

 Table 3.
 Learner Profile

Figure 7 (a) shows the first step after saving the learner profile, this interface is used to find the course suitable for the learner in question. This interface contains just a text box to enter keywords, a link to add advanced settings to the search, and a button to start the search.



Fig. 7. Research a course

The result of the research changes according to the learner's profile, here for this learner the system will propose a course adapted to his profile saved at the beginning. The interface presented in Figure 7 (b) represents the learner's course plan, which also depends on his learning level, because before starting the course, the system proposes a Test to the learner in order to assign him a level (beginner, intermediate or expert). The course is generated differently, more details for an intermediate learner, less details for an expert learner.

In figure 8 (a) an example of a concept is presented as text according to the learner profile.

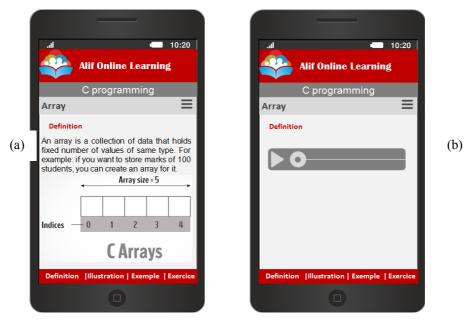


Fig. 8. Concept presentation

In addition to the initial learner profile, sensitivity to the context from the sensors of the device is considered once we choose the appropriate delivery mode, for example, the presentation of the concept is in audio form if the learner is walking / Brightness is high, etc. So in general, the same learner can have the same path presented in different ways (text, audio or video) depending on their location. Figure 8 (b) presents the same concept presented in figure 8 (a) as audio form, because the system has detected a high level of brightness.

# 6 Conclusion

Due to the rapid growth of new information technologies and communication, ubiquitous learning becomes a reality: the user is always moving, he evolves in a varied environment and uses various interaction platforms (PC, PDA, tablet, telephone, etc.).

The proposed approach aims to support learners by supplying them with course materials. These are appropriate to each learner's current contexts and based on their preferred learning styles, cognitive styles and cognitive state. Therefore, we have proposed an adaptive engine, which represent the link between the learner's profile and the course material. Our approach has three objectives: (1) to propose a learner profile composed of four characteristics that are learning styles, cognitive styles, cognitive state, and context; (2) present the structure of the course material; (3) Create the adaptive engine based on four modules. Prospects are consequently numerous, for example: Adding annotations using XML to ensure automatic adaptation, and suggesting other learner characteristics such as facial expressions to improve adaptation.

# 7 References

- Akbulut, Y., & Cardak, C. S. (2012). Adaptive educational hypermedia accommodat-ing learning styles: A content analysis of publications from 2000 to 2011. Computers & Education, 58(2), 835-842. <u>https://doi.org/10.1016/j.compedu.2011.10.008</u>
- [2] Cristea, A. I., & Stewart, C. (2006). Automatic authoring of adaptive educational hy-permedia. In Web-based intelligent e-learning systems: Technologies and applica-tions (pp. 24-55). IGI Global. <u>https://doi.org/10.4018/978-1-59140-729-4.ch002</u>
- [3] Derntl, M., & Hummel, K. A. (2005, March). Modeling context-aware e-learning sce-narios. In Pervasive Computing and Communications Workshops, 2005. PerCom 2005 Workshops. Third IEEE International Conference on (pp. 337-342). IEEE.
- [4] Dorigo, M., & Birattari, M. (2011). Ant colony optimization. In Encyclopedia of ma-chine learning (pp. 36-39). Springer, Boston, MA. <u>https://doi.org/10.1002/9780470400531.</u> <u>eorms0030</u>
- [5] Dorigo, M., Maniezzo, V., & Colorni, A. (1996). Ant system: optimization by a colony of cooperating agents. IEEE Transactions on Systems, Man, and Cybernetics, Part B (Cybernetics), 26(1), 29-41. <u>https://doi.org/10.1109/3477.484436</u>
- [6] Dorigo, M., & Gambardella, L. M. (1997). Ant colonies for the travelling salesman problem. biosystems, 43(2), 73-81. <u>https://doi.org/10.1016/S0303-2647(97)01708-5</u>
- [7] El Guabassi, I., Al Achhab, M., Jellouli, I., & El Mohajir, B. E. (2016, October). Rec-ommender system for ubiquitous learning based on decision tree. In Information Sci-ence and Technology (CiSt), 2016 4th IEEE International Colloquium on (pp. 535-540). IEEE.
- [8] El Guabassi, I., Bousalem, Z., Al Achhab, M., JELLOULI, I., & Mohajir, B. E. E. (2018). Personalized adaptive content system for context-aware ubiquitous learning. Proceedia Computer Science, 127, 444-453. <u>https://doi.org/10.1016/j.procs.2018.01.142</u>
- [9] EL GUABASSI, I., Al Achhab, M., JELLOULI, I., & Mohajir, B. E. E. (2018). Con-text-Aware Recommender Systems for Learning. International Journal of Information Science and Technology, 1(1), 17-25
- [10] Felder, R. M., & Silverman, L. K. (1988). Learning and teaching styles in engineering education. Engineering education, 78(7), 674-681.
- [11] Felder, R. M., & Spurlin, J. (2005). Applications, reliability and validity of the index of learning styles. International journal of engineering education, 21(1), 103-112.
- [12] Foss, J. G., Cristea, A. I., & Hendrix, M. (2010, July). Continuous use of authoring for adaptive educational hypermedia: A long-term case study. In Advanced Learning Technologies (ICALT), 2010 IEEE 10th International Conference on (pp. 194-196). IEEE. <u>https://doi.org/10.1109/ICALT.2010.59</u>

- [13] Guabassi, I. E., Achhab, M. A., Jellouli, I., & Mohajir, B. E. E. (2016). Towards adap-tive ubiquitous learning systems. International Journal of Knowledge and Learning, 11(1), 3-23.
- [14] Henricksen, K., Indulska, J., & Rakotonirainy, A. (2002, August). Modeling context information in pervasive computing systems. In International Conference on Perva-sive Computing (pp. 167-180). Springer, Berlin, Heidelberg. <u>https://doi.org/10.1007/3-540-45866-2\_14</u>
- [15] Kurti, A., Milrad, M., Alserin, F., & Gustafsson, J. (2006, October). Designing and im-plementing ubiquitous learning activities supported by mobile and positioning tech-nologies. In the Ninth IASTED International Conference computers and Advanced Technology in Education, Lima, Peru (pp. 193-199).
- [16] Ogata, H., & Yano, Y. (2004). Context-aware support for computer-supported ubiqui-tous learning. In Wireless and Mobile Technologies in Education, 2004. Proceedings. The 2nd IEEE International Workshop on (pp. 27-34). IEEE. <u>https://doi.org/10.1109/WMTE. 2004.1281330</u>
- [17] Triantafillou, E., Pomportsis, A., Demetriadis, S., & Georgiadou, E. (2004). The value of adaptivity based on cognitive style: an empirical study. British Journal of Educa-tional Technology, 35(1), 95-106. <u>https://doi.org/10.1111/j.1467-8535.2004.00371.x</u>

# 8 Authors

**Inssaf El guabassi** is a Phd student at the Faculty of Sciences (Abdelmalek Essaadi University, Tetouan, Morocco). She completed her Information System Engineering degree in National School of Applied Sciences, Tetuan, Morocco. His research interests include issues related to adaptive learning systems and ubiquitous learning.

**Mohammed Al Achhab** received his PhD in December 2006 from the University of Franche-Comté, Besançon, France, in the field of formal verification of reactive systems. He was Temporary Lecturer and Research Assistant, at the University of Franche-Comté. He was an assistant professor at Faculty of Sciences Dhar El mehraz, Fez from 2007 to 2012. Currently, he is a professor at the National School of Applied Sciences of Tetuan. His research focuses on analysis and validation of business process, and adaptive e-learning.

**Ismail JELLOULI** received a PhD from the university Sidi Mohammed Ben Abdallah, Fez, Morocco in 2013. He is currently teaching courses on databases and Object-Oriented Modeling in the faculty of Sciences of Tetuan. His main research interests are in information extraction and entity resolution.

**EL MOHAJIR Badr Eddine** has a PhD from ULB Belgium in 2001. After many year working on IT department of a multinational, he joined the FST of Fez in 2004 and move to the FS of Tetuan in 2009 were he give courses in Networks, Databases, ERP and IS for licenses to Master. He is Member in many scientific associations notably IEEE Morocco Section (where he is a membership development coordinator), innove, and more. He has been participating in many national and international scientific and organizing committees.

Article submitted 31 October 2018. Resubmitted 26 July and 01 August 2018. Final acceptance 01 August 2018. Final version published as submitted by the authors.